# **KEY TOURISM FIGURES**



#### Inbound



## US\$ 1.7 trillion international tourism exports in 2018



**57%** of all international tourist arrivals travelled by plane




**55%** of all international tourist arrivals travelled for leisure and recreation (13% for business)

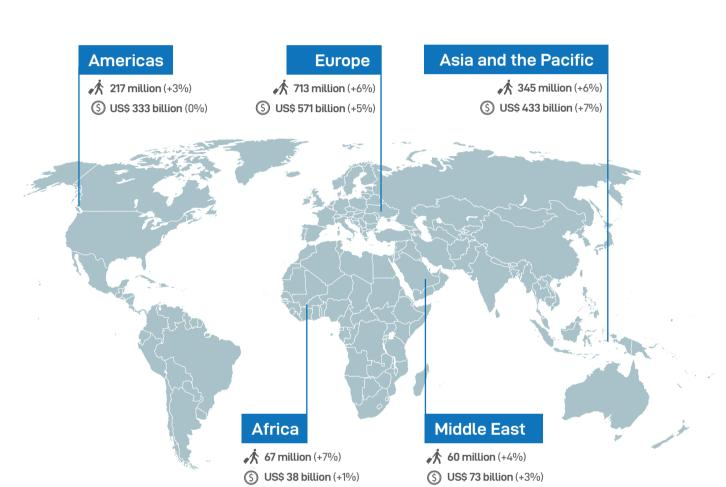
#### **Tourism exports = 7%** of total exports

Export earnings by category (US\$ billion), 2017

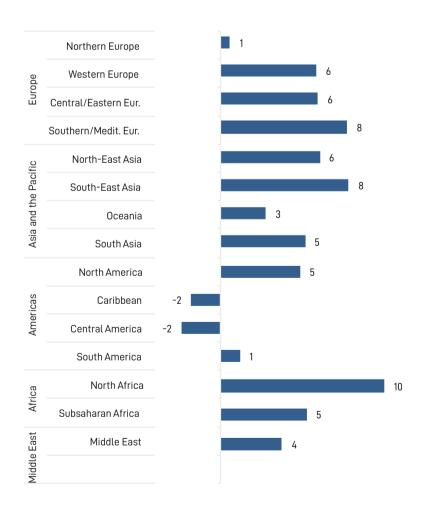
 $( Tour is m\ exports = International\ Tour is m\ Receipts + passenger\ transport)$ Source: WTO, UNWTO



### **International Tourist Arrivals and Tourism Receipts 2018**



### International Tourist Arrivals by subregion (% change), 2018



### **Outbound**

### Top Spenders 2018 (US\$ billion and % change)

4 of 5 tourists travel within their own region



